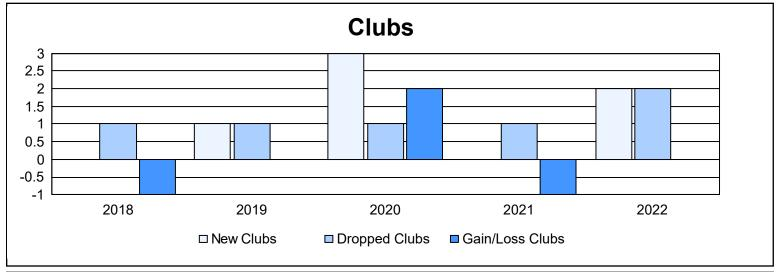
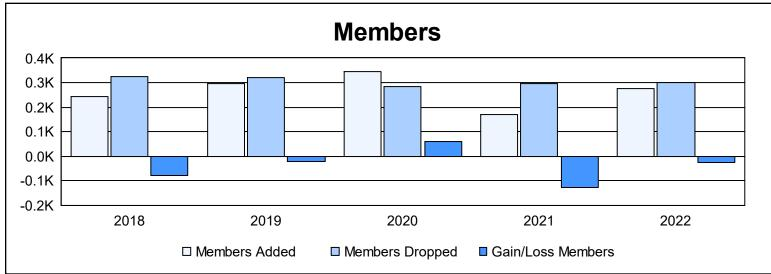
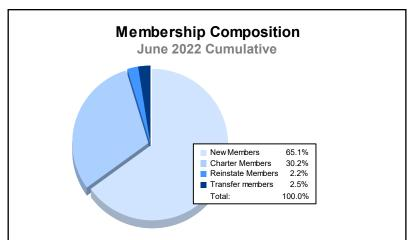
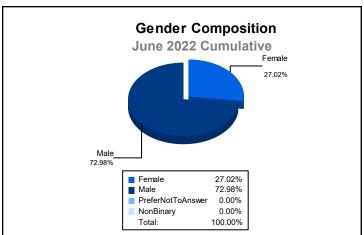
District 355 E As of June 2022 Cumulative

| Year | New Clubs | Dropped Clubs | Gain/ Loss Clubs | New Members | Charter Members | Reinstate Members | Transfer Members | Total Member Added | Total Members Dropped | Gain/ Loss Members |
|-----------|--------------|------------------|------------------------|----------------|--------------------|----------------------|---------------------|--------------------------|-----------------------------|--------------------------|
| 2017-2018 | 0 | 1 | -1 | 229 | 0 | 14 | 2 | 245 | 325 | -80 |
| 2018-2019 | 1 | 1 | 0 | 259 | 26 | 10 | 2 | 297 | 320 | -23 |
| 2019-2020 | 3 | 1 | 2 | 242 | 97 | 5 | 1 | 345 | 285 | 60 |
| 2020-2021 | 0 | 1 | -1 | 162 | 0 | 6 | 0 | 168 | 297 | -129 |
| 2021-2022 | 2 | 2 | 0 | 179 | 83 | 6 | 7 | 275 | 299 | -24 |
| Average | 1 | 1 | 0 | 214 | 41 | 8 | 2 | 266 | 305 | -39 |









MBR0065 Page 2 of 2 8/10/2022 3:04:57PM